



Independent mobility for children: Inspiration from the Netherlands on school travel

Angela van der Kloof, Mobycon



MOBILITEIT VERVOER VERKEER WWW.MOBYCON.NL

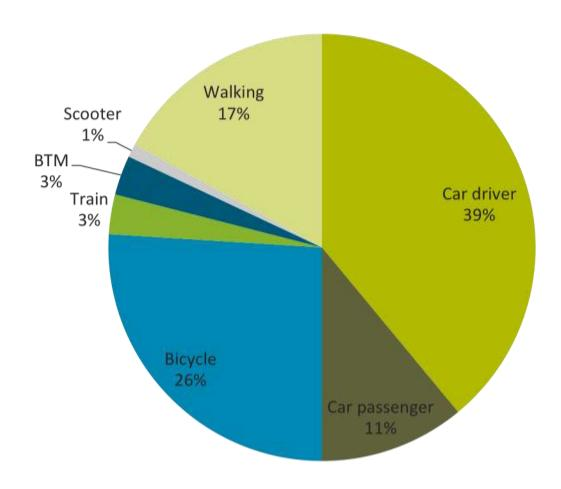
Nice to meet you





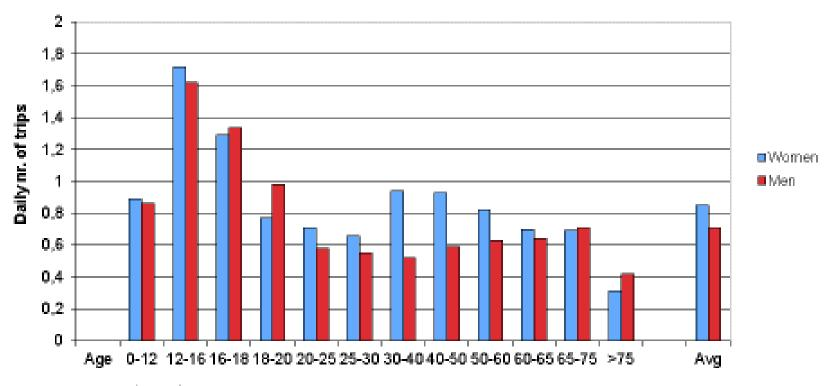
Modal split in the Netherlands (2013)





Average daily number of trips by bicycle (age and gender)

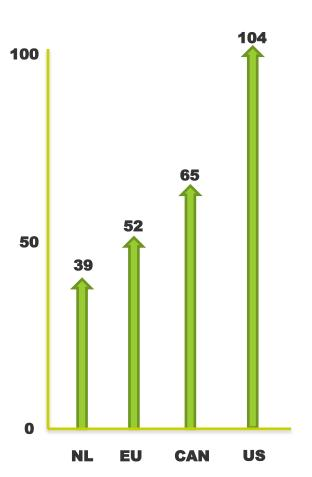




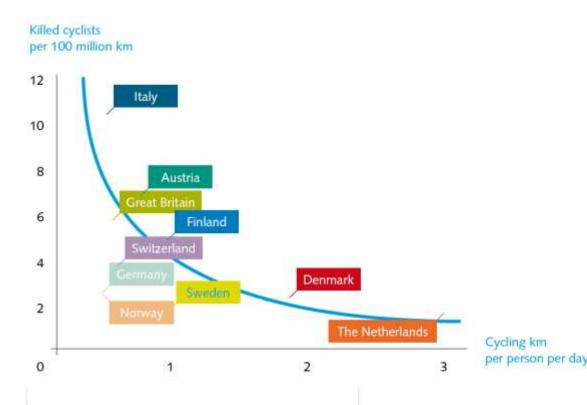
Source: PW6/98772805/M0142085

Number of traffic fatalities per million inhabitants





Relation between fatalities and bicycle use



NL and EU: estimation based on 2012 numbers

Source: Verkeersnet.NL / European Commission, 2014

Canada 2010 and US 2011

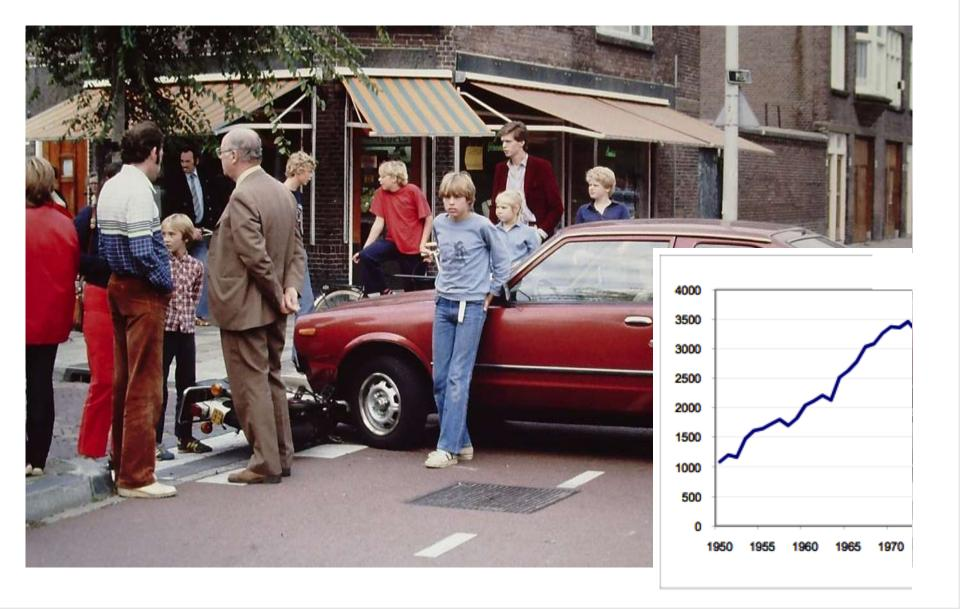
Source:

http://www.internationaltransportforum.org/pub/pdf/13IrtadRep

ort.pdf

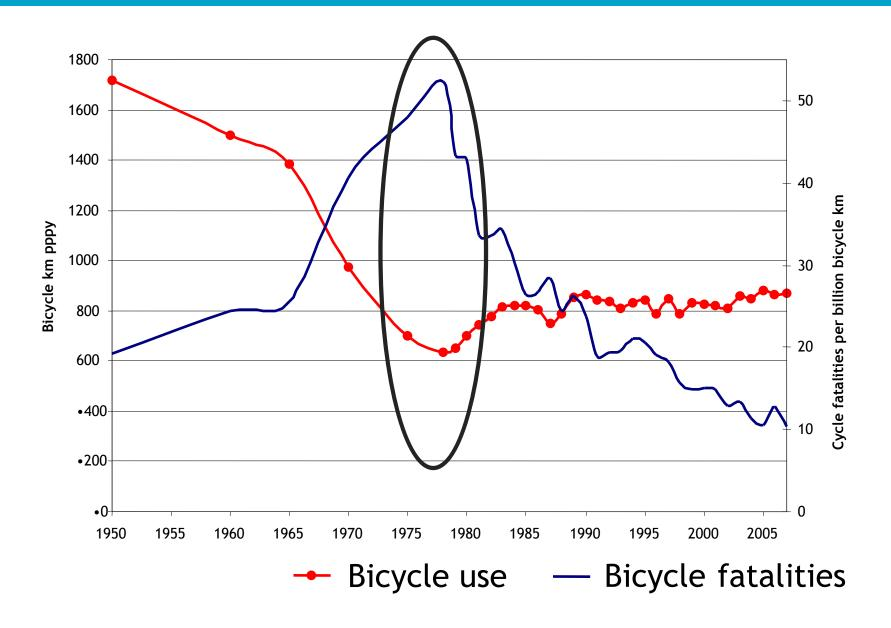
1970's: The Rise of Fatalities in Traffic






Bicycle Use and Safety





1970's Social Changes





Traffic Safety Label for Schools





Safe Environment

Safety for children

Travel Behaviour of Parents

Traffic Safety Education

















School zone in action

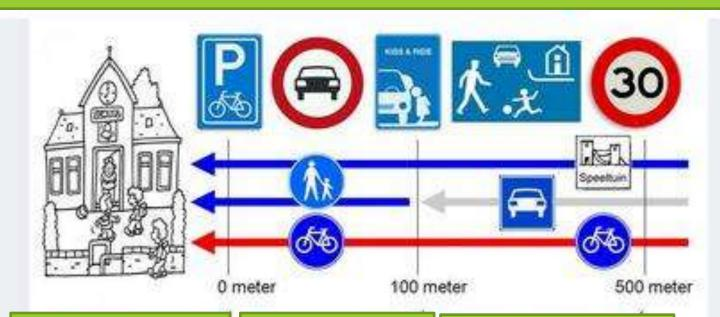




Layered approach in infrastructure



Ideal situation for a safe schoolzone



- Enough room to play
- Enough bike parking
- Enough space for parents to stand and wait outside the school (on sidewalk etc.)
- Carfree
- Cyclepaths and
- Childroutes to school, that encounter playgrounds
- Kiss & Ride
- Woonerf
- 30 km zones
- Childroutes (to other destinations like library, sportsfield, ...)



Park & Stride





Traffic Safety Education





Education: Theoretical, including Written Example



Education: Skills Development





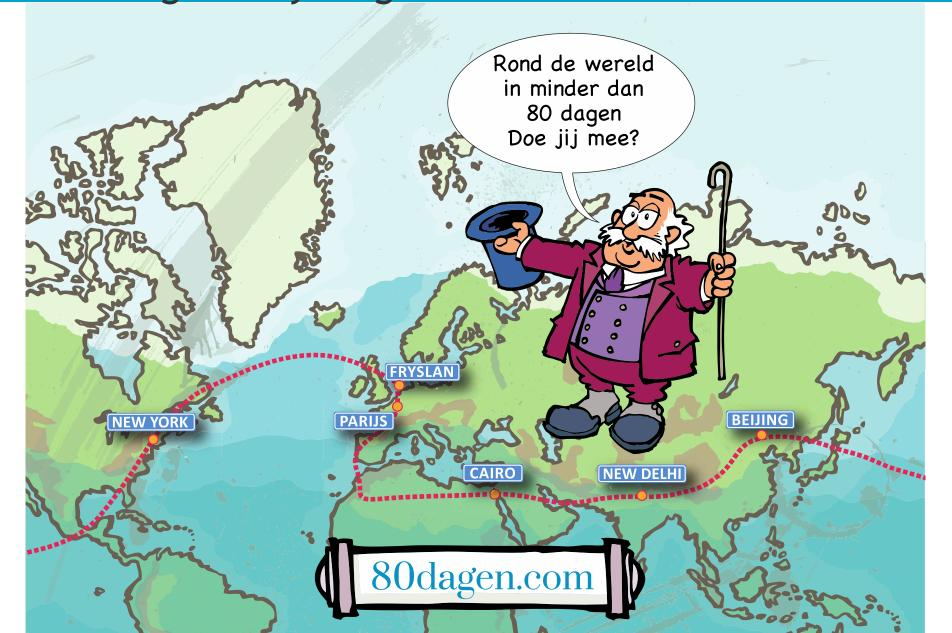
Education: Taking the Practical Exam





Travel Behaviour: Campaigns to promote safe walking and cycling





Travel Behaviour: Start of the School Year





Traffic Safety Label: Celebration with City





Safe Routes to School ...







• https://www.youtube.com/watch?v=OrQ-d2PBUto#t=224

For all young people, who are the future...



